

GT16 USB Environmental Protection Cover

User's Manual

GT16-UCOV GT16-50UCOV

Thank you for choosing Mitsubishi Electric Graphic Operation

Prior to use, please read both this manual and detailed manual thoroughly to fully understand the product.

MODEL	GT16-UCOV-U
MODEL CODE	1D7M80

IB(NA)-0800433-D(1806)MEE



© 2008 MITSUBISHI ELECTRIC CORPORATION

SAFETY PRECAUTIONS●

(Always read these precautions before using this equipment.)

Before using this product, please read this manual and the relevant manuals introduced in this manual carefully and pay full attention to safety to handle the product correctly.

The precautions given in this manual are concerned with this prod-

In this manual, the safety precautions are ranked as "WARNING" and "CAUTION".



Indicates that incorrect handling may cause **⚠WARNING** hazardous conditions, resulting in death or



Indicates that incorrect handling may cause ↑ CAUTION hazardous conditions, resulting in medium or slight personal injury or physical damage.

Note that the A CAUTION level may lead to a serious accident

according to the circumstances. Always follow the precautions of both levels because they are important to personal safety.

Please save this manual to make it accessible when required and always forward it to the end user

[INSTALLATION PRECAUTIONS]

△CAUTION

- Make sure to securely fix the USB environmental protection cover onto the GOT using fixing screws and tighten the screws in the specified torque of 0.36 to 0.48 N·m. Loose tightening may cause the USB environmental protection cover to drop off and/or the GOT to fail or malfunction.

 Overtightening may damage and drop screws and/or the USB
- environmental protection cover. For closing the USB environmental protection cover, fix the cover by pushing the \triangle mark on the latch firmly to comply with the protective structure.

IDISPOSAL PRECAUTIONS

⚠ CAUTION

Dispose of this product as industrial waste.

Manuals

The following shows manuals relevant to this product.

Detailed Manual

Manual name	Manual number (Model code)	
GT16 User's Manual (Hardware) (Sold separately)		

Relevant Manuals

For relevant manuals, refer to the PDF manuals stored in the DVD-ROM for the drawing software used

Referenced Standard: GB/T15969.2 (Requirement of Chinese standardized law)

Packing List

After unpacking the box, check that the following products are

Model	Product	Quantity	
GT16-UCOV GT16-50UCOV	USB environmental protection cover	1	
G116-500COV	Fixing screw (M3 x 6)	1	
			•

1. OVERVIEW

This User's Manual describes GT16 USB environmental protection cover (hereinafter referred to as the USB environmental protection

The following table shows the USB environmental protection cover models and applicable GOTs.

Product	Model	Applicable GOT	Description
USB environmental protection cover	GT16-UCOV	GT1695 GT1685 GT1675 GT1672 GT1665 GT1662	For USB interface protection
	GT16-50UCOV	GT1655	

The USB environmental protection cover is used to make the USB interface complaint with the protective structure IP67.

2. SPECIFICATIONS

The following shows the performance specifications of the USB

environmental protection cover.

The general specifications of the USB environmental protection cover are the same as those of the GOT.

For the general specifications of the GOT, refer to GT16 User's Manual

Item	Description
Protective structure*1	IP67
Weight	0.005kg

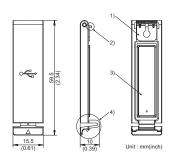
*1 The USB interface does not comply with IP67 when the USB interface is used or the USB environmental protection cover is not correctly fixed.

Fixing the USB environmental protection cover by pushing the \triangle mark on the latch firmly complies with IP67.

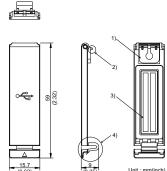
3. PART NAMES AND EXTERNAL **DIMENSIONS**

1) GT16-UCOV





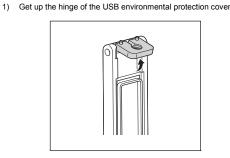
2) GT16-50UCOV



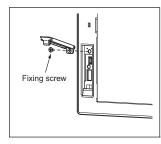
No.	Name	Description
1)	Hinge	Hinge for opening or closing the USB environmental protection cover
2)	Hinge projection	Hinge projection to be fitted in the GOT guiding hole
3)	Packing	Packing for protecting the USB interface
4)	Latch	Latch for fixing or opening the USB environmental protection cover

4. INSTALLATION PROCEDURE

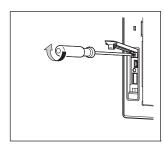
The installation procedure provides an example of the GT16-UCOV.



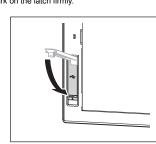
Put the provided fixing screw through the hinge hole, and then fit the screw in the cover installation hole on the GOT.



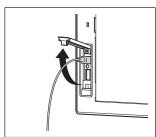
3) Tighten the screw with a torque of 0.36 to 0.48N•m Fitting the hinge projections in the GOT guiding holes makes the cover installation work easier.



4) When the USB interface is not used, fix the cover by pushing the △ mark on the latch firmly.



When the USB interface is used, unfix the latch to open the cover, and then connect the USB cable.



5. PRECAUTIONS FOR USE

- 1) When the USB environmental protection cover is closed, the USB interface complies with the protection cover is closed, the clinterface complies with the protective structure IP67.

 In this case, the USB environmental protection cover must be fixed by pushing the Δ mark on the latch firmly. 2) The USB interface does not comply with IP67 when the latch of
- the USB environmental protection cover is unfixed.
- The USB environmental protection cover is a consumable product. Check the cover periodically. When the cover has damage, heavy soil, and others, replace the cover.

Warranty

Mitsubishi Electric will not be held liable for damage caused by factors found not to be the cause of Mitsubishi Electric; machine damage or lost profits caused by faults in the Mitsubishi Electric products; damage, secondary damage, accident compensation caused by special factors unpredictable by Mitsubishi Electric damages to products other than Mitsubishi Electric products; and to other duties.

- This product has been manufactured as a general-purpose part for general industries, and has not been designed or manufactured to be incorporated in a device or system used in purposes related to human life.
- Before using the product for special purposes such as nuclear power, electric power, aerospace, medicine or passenger movement vehicles, consult with Mitsubishi Electric. This product has been manufactured under strict quality control. However, when installing the product where major accidents or
- losses could occur if the product fails, install appropriate backup or

Country/Region	Sales office/Tel
USA	Mitsubishi Electric Automation, Inc.
	500 Corporate Woods Parkway, Vernon Hills, IL 60061, U.S.A.
	Tel: +1-847-478-2100
Brazil	Mitsubishi Electric do Brasil Comercio e Servicos Ltda.
	Avenida Adelino Cardana, 293, 21 andar, Bethaville, Barueri SP,
	Brasil CEP 06401-147
	Tel: +55-11-4689-3000
Mexico	Mitsubishi Electric Automation, Inc. Mexico Branch
	Mariano Escobedo #69, Col. Zona Industrial, Tlalnepantla Edo. Mexico, C.P.5403
	Tel: +52-55-3067-7511
Germany	Mitsubishi Electric Europe B.V. German Branch
	Mitsubishi-Electric-Platz 1, 40882 Ratingen, Germany
	Tel: +49-2102-486-0
UK	Mitsubishi Electric Europe B.V. UK Branch
	Travellers Lane, Hatfield, Hertfordshire, AL10 8XB, U.K.
	Tel: +44-1707-28-8780
Italy	Mitsubishi Electric Europe B.V. Italian Branch
	Centro Direzionale Colleoni - Palazzo Sirio, Viale Colleoni 7,
	Agrate Brianza (MB), Italy
	Tel: +39-039-60531
Spain	Mitsubishi Electric Europe B.V. Spanish Branch
	Carretera de Rubi 76-80-Apdo.420, 08190 Sant Cugat del Valles (Barcelona), Spai
	Tel: +34-935-65-3131
France	Mitsubishi Electric Europe B.V. French Branch

Mitsubishi Electric Europe B.V. French Branch 25, Boulevard des Bouvets, 92741 Nanterre Cedex, France Tel: +33-1-55-68-55-68 Mitsubishi Electric Europe B.V. Czech Branch Czech Avenir Business Park, Radlicka 751/113e, 158 00 Praha 5, Czech Republic Turkey

Tel: +420-251-551-470
Mitsubshi Electric Turkey A.S. Umraniye Branch
Serifali Mahallesi Nutuk Sokak No.5, TR-34775 Umraniye / Istanbul, Turkey
Tel: +90-216-526-3990
Mitsubshi Electric Europe B.V. Polish Branch
ul. Krakowska 50, 32-083 Balice, Poland
Tel: +46-12-347-65-00 Poland ret. 746-12-341-03-UU Mitsubishi Electric (Russia) LLC St. Petersburg Branch Piskarevsky pr. 2, bld 2, lit "Sch", BC "Benua", office 720; RU-195027 St. Petersburg, Russia Russia

Pissaterives y n. 2, on. 2, on

6F, No.105, Wugong 3rd Road, Wugu District, New Taipei City 24889, Taiwan Tel: +886,2-2290,2499 181: 486-2-239-2499

Misubishi Electric Automation Korea Co., Ltd.

7F-9F. Gangseo Hangang X-Lower A, 401, Yangcheon-ro, Gangseo-Gu, Secul 07528, Korea

Tel: 482-2-3660-9530

Mitsubishi Electric Asia Pte. Ltd. 307 Alexandra Road, Mitsubishi Electric Building, Singapore 159943

307 Alexandra Avou, misualish Electric Building, Shigapore 139943 Tel: +65-6473-2308 Mitsubishi Electric Factory Automation (Thailand) Co., Ltd. 12th Floor, SV.City Building, Office Tower 1, No. 896/19 and 20 Rama 3 Road, Kwaeng Bangpongpang, Khet Yannawa, Bangkok 10120, Thailand Tel: +66-2682-6522 to 31

MITSUBISHI ELECTRIC CORPORATION

HEAD OFFICE : TOKYO BUILDING, 2-7-3 MARUNOUCHI, CHIYODA-KU, TOKYO 100-8310, JAPAN NAGOYA WORKS : 1-14, YADA-MINAMI 5-CHOME, HIGASHI-KU, NAGOYA, JAPAN When exported from Japan, this manual does not require application to the Ministry of Economy, Trade and Industry for service transaction permission.

Specifications subject to change without notice. Printed in Japan, June 2018.